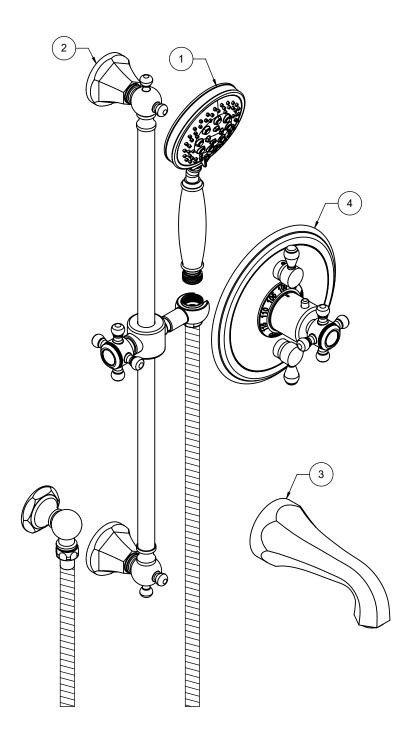


### **Monterey**<sup>TM</sup> StyleTherm® 1/2" Thermostatic Shower System

KT06-47.FR

"ZZ" denote	es finish,	"FR"	denotes	flow rate

Item	Model	Description	Links
1	HS-073.FR-ZZ	4-1/8" Brass Multi-Function Handshower	Specification Sheet
2	9129-47-ZZ	Slide Bar Handshower Kit	Specification Sheet
3	TS-47-ZZ	Wall Tub Spout	Specification Sheet
4	TO-TH2L-47-ZZ	StyleTherm® Trim Only with Dual Volume Control	Specification Sheet



Specifications subject to change without notice



## <u>Handshower</u>

4-1/8" MULTI-FUNCTION TRADITIONAL HANDSHOWER

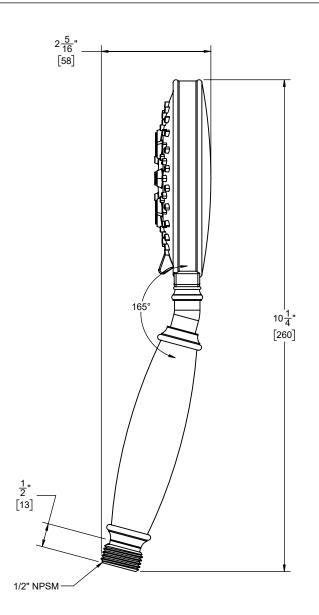
#### Features

- 1/2" MIP inlet
- 3 function handshower: rain, air, & massage
- Self cleaning rubber jets
- Brass body
- 4-1/8" diameter, gray face Replace .FR with desired max flow rate: HS-073.25 for 2.5 gpm HS-073.20 for 2.0 gpm HS-073.18 for 1.8 gpm Over 28 finishes including 13 PVD finishes

#### **Codes/Standards Applicable** Product meets or exceeds the following: • ASME A112.18.1/CSA B125.1

- CEC (1.8 gpm) DOE (1.8. 2.0, & 2.5 gpm) Commonwealth of MA
- EPA WaterSense (2.0 gpm)
  - Ø4<u>1</u>' [105] 0 0 0 0 ¢ 0 0 o 0 0 0 0 0 0 ° 0 ο 0 Ο 0 0 ο 0 0 0 0 ο 0 0 a 0 0 0 ο ο 0 ο 00 ο 0 0 0 56 RUBBER JETS 8 [29]





ALL DIMENSIONS SHOWN TO NEAREST 1/16" [ALL DIMENSIONS SHOWN TO NEAREST 1MM]

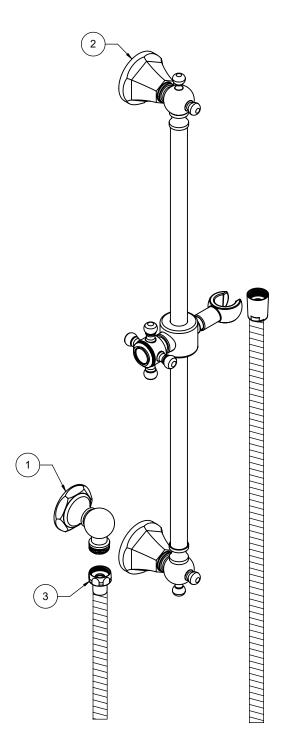




#### Slide Bar Handshower Kit

9129-47

Item	Model	Description	Links
1	SH-10-47-ZZ	Decorative Supply Elbow	Specification Sheet
2	SB-47-ZZ	Wall Mounted Slide Bar	Specification Sheet
3	HS-68-ZZ 68" Brass Hose for Handshower		Specification Sheet







Tub Spout

**TS-47** 

#### **Features**

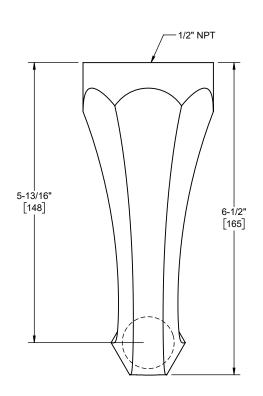
- Available in 28 finishes including 13 PVD finishes
- All brass construction
- 16gpm (60.6 L/min) max flow rate at 60 psi
- For use with StyleTherm, 3-VR, or 2-VR valves

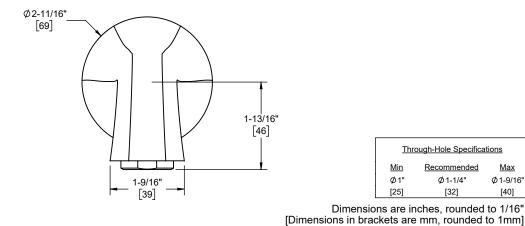


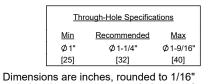
#### **Codes/Standards Applicable**

Product meets or exceeds the following:

. ASME A112.18.1/CSA B125.1







Specifications subject to change without notice

californiafaucets.com

TS-47\_sp\_210712 RV tam approving



# StyleTherm

TO-TH2L-XX

1/2" Thermostatic Valve w/ Dual Volume Control Trim Only

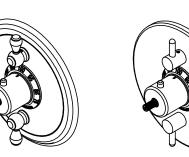
#### **Features**

- Over 30 finishes including 12 PVD finishes
- All brass construction
- · Contemporary or traditional faceplate
- Engraved brass temperature ring
- 100°F safety stop button with manual override
- Contemporary or traditional volume control handle
- Tub spout flow rate: 10 gpm (37.9 L/m) max Handles & tub spouts to match all California Faucets series See www.calfaucets.com for complete selection

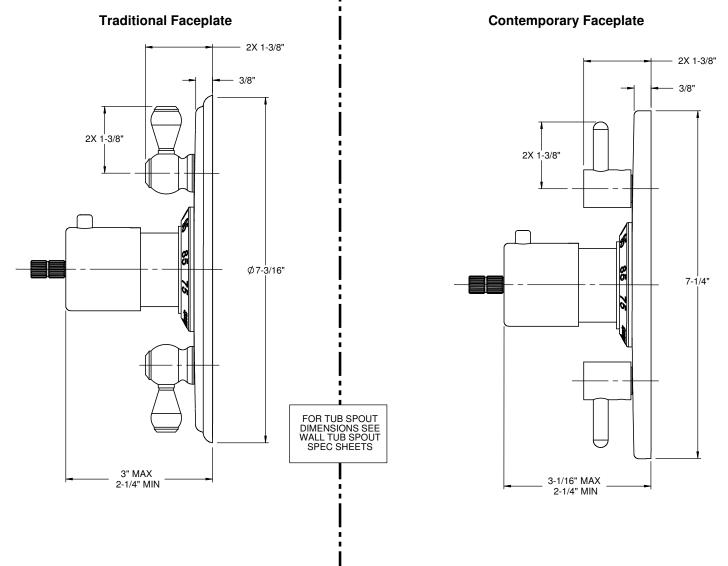
#### **Codes/Standards Applicable**

- Specified model meets or exceeds the following: ASME A112.18.1-2005/CSA B125.1-05

- ASSE 1016
  ADA (with lever handles)
- Listed IAPMO/\_UPC



#### XX = Series Handle & Tub Spout



ALL DIMENSIONS SHOWN TO NEAREST 1/16"