

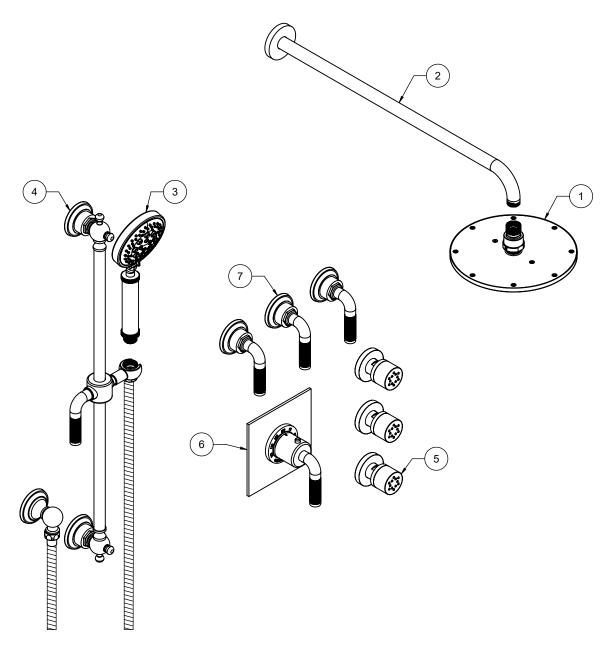
# <u>Descanso</u>®

### StyleTherm® 3/4" Thermostatic Shower System

KT08-30K.FR

"ZZ" denotes finish, "FR" denotes flow rate

Item	Model	Description	Links
1	SH-162-8.FR-ZZ	8" Diameter Ultra-Thin Round Showerhead	Specification Sheet
2	9113-65-ZZ	20" Wall Shower Arm	Specification Sheet
3	HS-083-30K.FR-ZZ	4-1/16" Brass Multi-Function Handshower	Specification Sheet
4	9129-30K-ZZ	Slide Bar Handshower Kit	Specification Sheet
5	BS-65-ZZ	Self-Cleaning Jet Body Spray	Specification Sheet
6	TO-THFN-30K-ZZ	StyleTherm® 3/4" Thermostatic Trim Only	Specification Sheet
7	TO-30K-W-ZZ	Wall or Deck Handle Trim Only	Specification Sheet





# <u>SHOWERHEA</u>

#### 8" ROUND CONTEMPORARY

#### Features

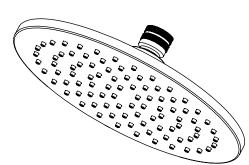
- 1/2" FIP inlet
- 8" diameter
- Self-cleaning rubber jets
- Solid brass construction
- Over 30 finishes including 15 PVD finishes
- Replace .FR with desired flow rate:

SH-162-8.15 for 1.5 gpm SH-162-8.18 for 1.8 gpm SH-162-8.20 for 2.0 gpm SH-162-8.25 for 2.5 gpm

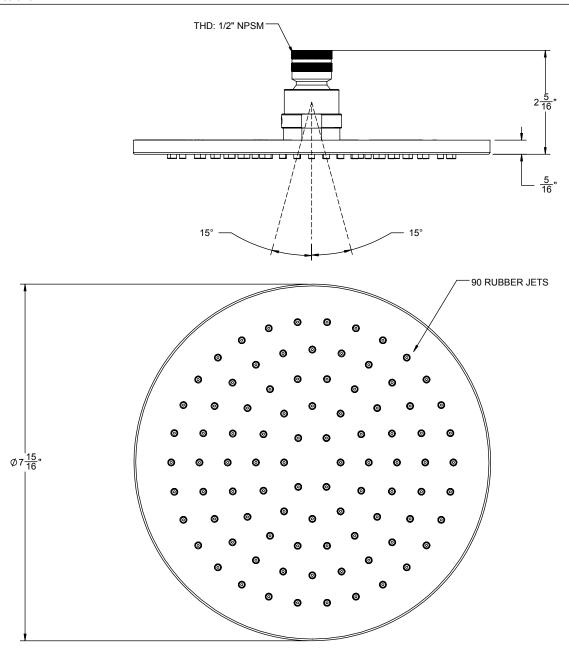
#### Codes/Standards

Product meets or exceeds the following:
• ASME A112.18.1/CSA B125.1

- CEC (2.0, 1.8, 1.5 gpm) DOE (2.5, 2.0, 1.8, & 1.5 gpm)
- Commonwealth of MA



SH-162-8.15 SH-162-8.18 SH-162-8.20 SH-162-8.25





# **Shower Arms**

20" Wall Shower Arm

#### **Features**

- Available in 28 finishes including 13 PVD finishes
- · All brass construction
- Includes adjustable flange

9113-65 9113-77 9113-85

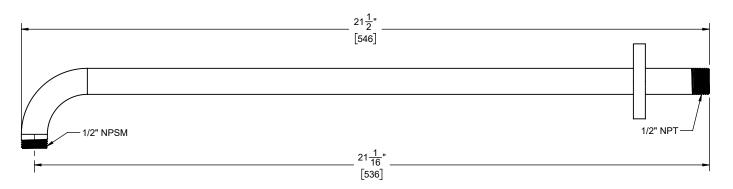
9113-60

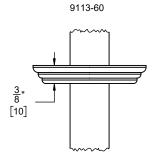
#### Codes/Standards

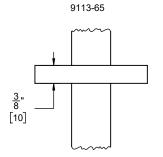
Product meets or exceeds the following:

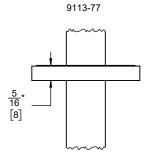
• ASME A112.18.1/CSA B125.1

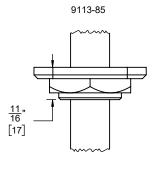
9113-60-PC shown

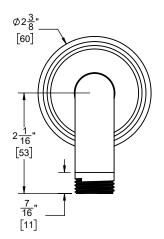


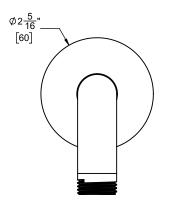


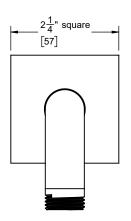


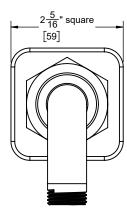












Specifications subject to change without notice

Dimensions are inches, rounded to 1/16" [Dimensions in brackets are mm, rounded to 1mm]



## <u>Handshower</u>

### 4-1/16" MULTI-FUNCTION DESCANSO® HANDSHOWER

#### **Features**

- 1/2" MIP inlet
- 3 function handshower: rain, air, & massage
- Self cleaning rubber jets
- Brass body
- 4-1/16" diameter, gray face
- Replace .FR with desired max flow rate: HS-083-30K.25 for 2.5 gpm HS-083-30K.20 for 2.0 gpm HS-083-30K.18 for 1.8 gpm Over 28 finishes including 13 PVD finishes

### **Codes/Standards Applicable**

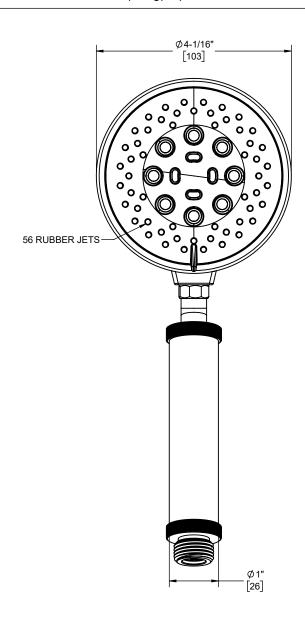
Product meets or exceeds the following:

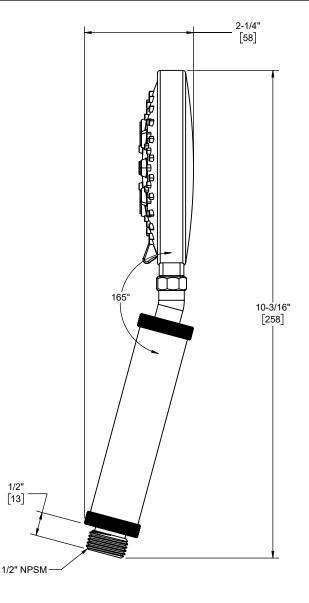
- ASME A112.18.1/CSA B125.1
- CEC (1.8 gpm) DOE (1.8. 2.0, & 2.5 gpm)
- Commonwealth of MA
- EPA WaterSense (2.0 gpm)



HS-083-30K.18 HS-083-30K.20 HS-083-30K.25







ALL DIMENSIONS SHOWN TO NEAREST 1/16" [ALL DIMENSIONS SHOWN TO NEAREST 1MM]



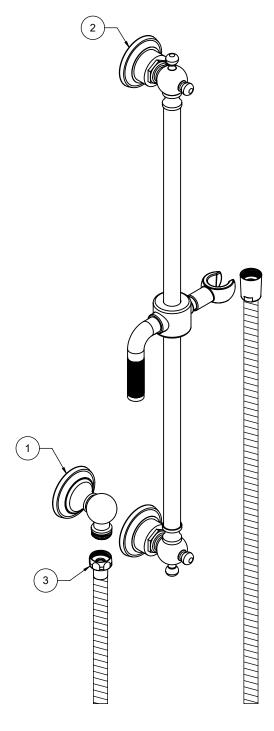


### Slide Bar Handshower Kit

9129-30K

#### "ZZ" denotes finish

Item	Model	Description	Links
1	SH-10-48-ZZ	Decorative Supply Elbow	Specification Sheet
2	SB-30K-ZZ	Wall Mounted Slide Bar	Specification Sheet
3	HS-68-ZZ	68" Brass Hose for Handshower	Specification Sheet





# **Body Sprays**

Self-Cleaning Jet Body Spray

#### **Features**

- · Available in 28 finishes including 13 PVD finishes
- All brass construction



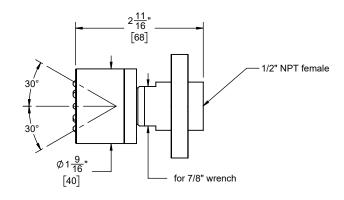
BS-60 BS-65 BS-70 BS-77 BS-85

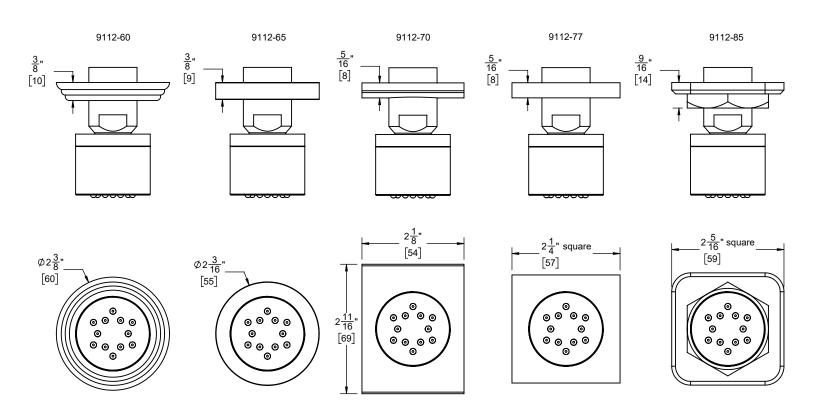
#### Codes/Standards

Product meets or exceeds the following:

ASME A112.18.1/CSA B125.1

BS-65-PC shown





Dimensions are inches, rounded to 1/16" [Dimensions in brackets are mm, rounded to 1mm]



# <u>Descanso</u>™

#### STYLETHERM 3/4" THERMOSTATIC TRIM ONLY

#### **Features**

- All brass construction
- 100°F safety stop button with manual override 5-1/4" square faceplate; flat profile

- Engraved brass temperature ring Over 30 finishes including 15 PVD finishes

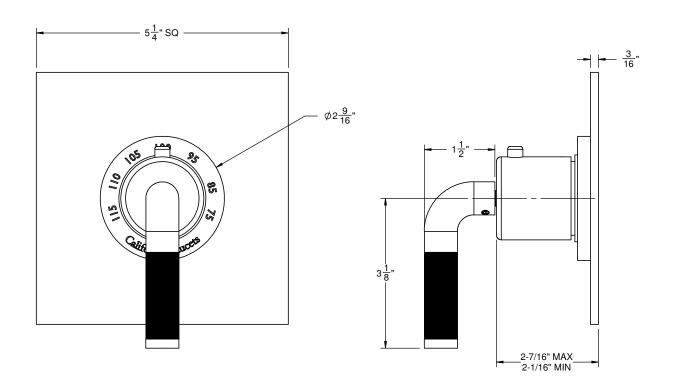
### **Codes/Standards Applicable**

Product meets or exceeds the following:

- ASME A112.18.1/CSA B125.1 ASSE 1016
- ADA compliant

(TO-THFN-30K SHOWN)

### TO-THFN-30K TO-THFN-30F





WALL OR DECK HANDLE TRIM

#### **Features**

- Base diameter 2-5/16"
- Use for wall stop, wall diverter, or deck diverter
- Rough valve (50-W-R, 75-W-R, WDV-R, DDV-R) sold separately
- Solid brass construction
- Over 30 finishes including 15 PVD finishes



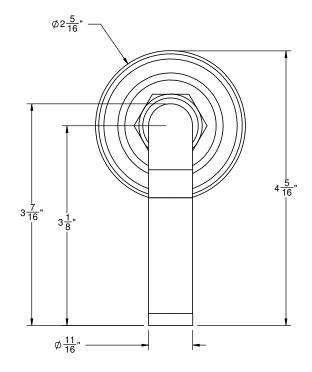
TO-30-W **TO-30K-W TO-30F-W** 

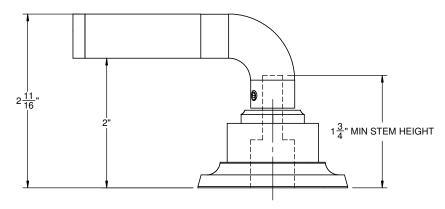
#### Codes/Standards Applicable

Meets or exceeds the following at date of manufacture:

- ASME A112.18.1/CSA B125.1
- ADA compliant







**THROUGH-HOLE SPECIFICATIONS** 

MAX

MIN RECOMMENDED Ø1-5/8"