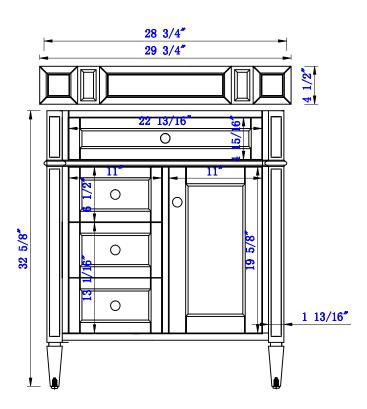
Diagrams with Dimensions page 01 of 03

650-V30-BKO 650-V30-BNM 650-V30-CWH

650-V30-UGR

650-V30-VBL





NOTE ONE: Countertops are not shown in these diagrams. (Cabinet Only)

NOTE TWO: Wood Backsplash (Shown) is deeigned for the molding detall to align with sinks in James Matin's Optional Countertops.

Customer's own countertops and sinks may align differently.

Item Number:

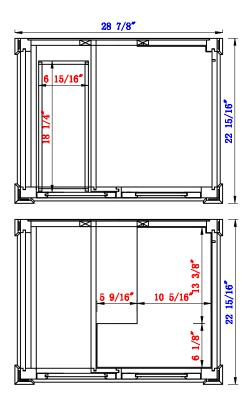
650-V30-BKO 650-V30-BNM 650-V30-CWH 650-V30-UGR 650-V30-VBL





## **Brittany 30" Single Vanity**

Diagrams with Dimensions page 02 of 03



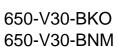
NOTE ONE: Countertops are not shown in these diagrams. (Cabinet Only)

NOTE TWO: Internal Shelves(Shown) are designed to align with sinks in James Matin's Optional Countertops.

Customer's own countertops and sink may align differently, and modification may be required.

Please consult our website for Countertop Diagrams: www.jamesmartinvanities.com

Diagrams with Dimensions page 03 of 03

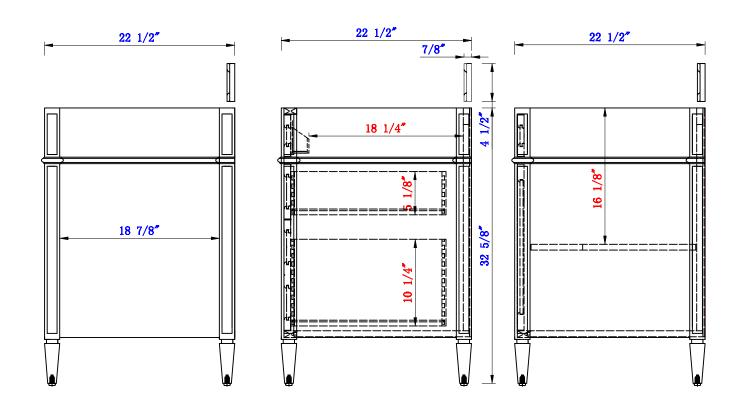


650-V30-CWH

650-V30-UGR

650-V30-VBL





NOTE ONE: Countertops are not shown in these diagrams. (Cabinet Only)

NOTE TWO: Wood Backsplash (Shown) is deeigned for the molding detail to align with sinks in James Matin's Optional Countertops.

Customer's own countertops and sinks may align differently, and modification may be requied.

162 mi

Item Number:

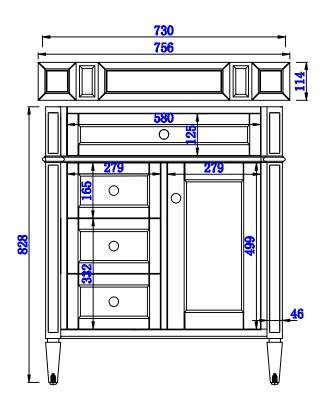
650-V30-BKO 650-V30-BNM 650-V30-CWH 650-V30-UGR 650-V30-VBL





## **Brittany 762mm Single Vanity**

Diagrams with Dimensions page 01 of 03



NOTE ONE: Countertops are not shown in these diagrams. (Cabinet Only)

NOTE TWO: Wood Backsplash (Shown) is deeigned for the molding detall to align with sinks in James Matin's Optional Countertops.

Customer's own countertops and sinks may align differently, and modification may be requied.

162 mi

Item Number:

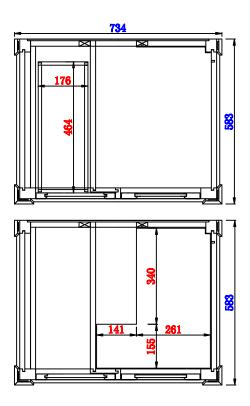
650-V30-BKO 650-V30-BNM 650-V30-CWH 650-V30-UGR 650-V30-VBL





## **Brittany 762mm Single Vanity**

Diagrams with Dimensions page 02 of 03



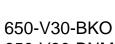
NOTE ONE: Countertops are not shown in these diagrams. (Cabinet Only)

NOTE TWO: Internal Shelves(Shown) are designed to align with sinks in James Matin's Optional Countertops.

Customer's own countertops and sink may align differently, and modification may be required.

Please consult our website for Countertop Diagrams: www.jamesmartinvanities.com

Diagrams with Dimensions page 03 of 03

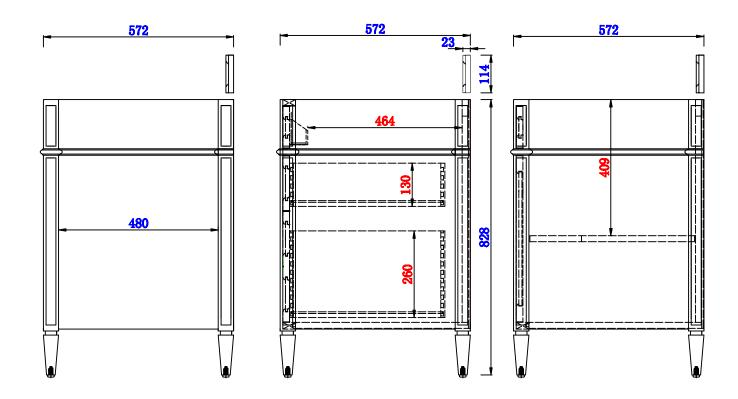


650-V30-BNM 650-V30-CWH

650-V30-UGR

650-V30-VBL





NOTE ONE: Countertops are not shown in these diagrams. (Cabinet Only)

NOTE TWO: Wood Backsplash (Shown) is deeigned for the molding detall to align with sinks in James Matin's Optional Countertops. Customer's own countertops and sinks may align differently, and modification may be requied.